

BUSINESS, CONSUMER SERVICES AND HOUSING AGENCY • GAVIN NEWSOM, GOVERNOR

SPEECH-LANGUAGE PATHOLOGY & AUDIOLOGY & HEARING AID DISPENSERS BOARD 1601 Response Road, Suite 260, Sacramento, CA 95815 P (916) 287-7915 | www.speechandhearing.ca.gov



TELECONFERENCE BOARD MEETING NOTICE AND AGENDA

The Speech-Language Pathology & Audiology & Hearing Aid Dispensers Board (Board) will hold a Board Meeting via teleconference in accordance with Government Code section 11123, subdivision (b), and via WebEx Events on

Friday, November 1, 2024, beginning at 12:00 – 1:00 p.m.

TELECONFERENCE LOCATIONS FOR OBSERVATION AND PUBLIC COMMENT:

Board Office 1601 Response Road Suite 260 (2nd Floor) Sacramento, CA 95815 (916) 287-7915

HearingLife 714 West Lodi Avenue Lodi, CA 95240 209-333-0338

Los Angeles General Medical Center Audiology, Physical Medicine and Rehabilitation Services Department 1100 N State St., Clinic Building A, Room A2E Los Angeles, CA 90033 323-409-6303 Geleris Family Education Center 427 W. Carroll Avenue Room 2 Glendora, CA 91741 626-335-0611

Law Office of Scott Warmuth 17700 Castleton St. #168 City of Industry, CA 91748 888-517-9888

Richard A Pitman VA Clinic Department of Veterans Affairs Northern California Health Care System-Stockton Audiology and Speech Pathology Services 6505 South Manthey Road 4th Floor Conference Room 4A-103 French Camp, CA 95231 209-946-3400

IMPORTANT NOTICE TO THE PUBLIC:

The Board will hold this public meeting via WebEx, to observe and participate from a remote location, please log on to WebEx (Instructions to connect to this meeting can be found at the end of this agenda). To participate in the WebEx Events meeting, please log on to the following websites each day of the meeting:

Friday, November 1, 2024, WebEx Link, beginning at 12:00 p.m.: If accessing by computer or online: <u>https://dca-meetings.webex.com/dca-meetings/j.php?MTID=m0d47e18a2fb07a2f5e47d59fc088b447</u> If accessing by phone: Dial +1-415-655-0001 US Toll, Access code: 2492 360 4890, Passcode: 75724232

Members of the public may, but are not obligated to, provide their names or personal information as a condition of observing or participating in the meeting. When signing into the WebEx platform, participants may be asked for their name and email address. Participants who choose not to provide their names will be required to provide a unique identifier, such as their initials or another alternative, so that the meeting moderator can identify individuals who wish to make a public comment. Participants who choose not to provide their email address may utilize a fictitious email address in the following sample format: XXXXX@mailinator.com

To observe the meeting without the ability to provide public comment, a live stream of the Board Meeting will available during each day of the meeting at https://thedcapage.blog/webcasts/.

Due to potential technical difficulties, please consider submitting written comments by 5:00 pm, Wednesday, October 30, 2024, to <u>speechandhearing@dca.ca.gov</u> for consideration.

Action may be taken on any agenda item. Items may be taken out of order to facilitate the effective transaction of Board business.

Friday, November 1, 2024, beginning at 12:00 p.m.

Board Members

Gilda Dominguez, Speech-Language Pathologist, Board Chair Amy White, Dispensing Audiologist, Vice Chair Tod Borges, Hearing Aid Dispenser Karen Chang, Public Member Tamara Chambers, Otolaryngologist, Public Member John Dandurand, Hearing Aid Dispenser Charles Sanders, Dispensing Audiologist VACANT, Public Member VACANT, Speech-Language Pathologist

Full Board Meeting Agenda

OPEN SESSION

- 1. Call to Order / Roll Call / Establishment of Quorum
- 2. Public Comment for Items Not on the Agenda (*The Board may not discuss or take any action on any item raised during this public comment section, except to decide whether to place the matter on the agenda of a future meeting (Government Code Sections 11125, 11125.7(a))*
- 3. Executive Officer (EO) Recruitment and Selection Process
 - a. Presentation from Department of Consumer Affairs (DCA), Office of Human Resources on EO Recruitment and Selection Process
 - b. Discussion and Possible Action on Process for Recruitment and Selection of an EO
 - c. Review and Possible Action on Revised EO Duty Statement and Recruitment Announcement
 - d. Discussion and Possible Action on Appointment of an EO Selection Committee

CLOSED SESSION

- 4. The Board Will Meet in Closed Session Pursuant to Government Codes Section 11126(a)(1) to Discuss and Take Possible Action on the Selection Process and Appointment of an "Acting" or "Interim" EO.
- Pursuant to Government Code Section 11126(c)(3), the Board will Meet in Closed Session to Discuss Disciplinary Matters Including Proposed Decisions, Stipulated Decisions, Defaults, Petitions for Reductions in Penalty, Petitions for Reconsideration, and Remands.

OPEN SESSION

- 6. Report on Actions Taken During Closed Session Regarding Acting on an Interim EO Appointment
- 7. Discussion and Possible Action to Review, Consider and Ratify Amended Regulations Regarding Advertising for Hearing Aid Dispensing as stated in Title 16, CCR sections 1399.127

8. Adjournment

Agendas and materials can be found on the Board's website at www.speechandhearing.ca.gov.

Action may be taken on any item on the agenda. The time and order of agenda items are subject to change at the discretion of the Board Chair and may be taken out of order. In accordance with the Bagley-Keene Open Meeting Act, all meetings of the Board are open to the public. In the event a quorum of the board is unable to attend the meeting, or the board is unable to maintain a quorum once the meeting is called to order, the members present may, at the Chair's discretion, continue to discuss items from the agenda and make recommendations to the full board at a future meeting. Adjournment, if it is the only item that occurs after a closed session, may not be webcast.

The meeting facility is accessible to persons with a disability. Any person who needs a disability-related accommodation or modification in order to participate in the meeting may make a request by contacting the Board office at (916) 287-7915 or making a written request to Cherise Burns, Assistant Executive Officer, 1601 Response Road, Suite 260, Sacramento, California 95815. Providing your request at least five (5) business days before the meeting will help ensure availability of the requested accommodation.

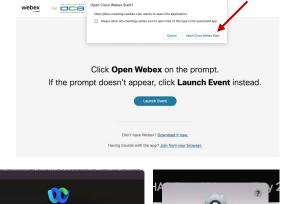
If joining using the meeting link

1

Click on the meeting link. This can be found in the meeting notice you received.

← → C ⊕ dca

- If you have not previously used Webex on your device, your web browser may ask if you want to open Webex. Click "Open Cisco Webex Start" or "Open Webex", whichever option is presented. DO NOT click "Join from your browser", as you will not be able to participate during the meeting.
- 3 Enter your name and email address*. Click "Join as a guest" . Accept any request for permission to use your microphone and/or camera.





* Members of the public are not obligated to provide their name or personal information and may provide a unique identifier such as their initials or another alternative, and a fictitious email address like in the following sample format: XXXXX@mailinator.com.

OR -If joining from Webex.com Click on "Join a Meeting" at the top of the Webex window. 🕦 webex Start For Free Products ~ Pricing Devices ~ Solutions ~ Resources ~ Sign In Join a Meeting Enter the meeting/event number 2 and click "Continue". Enter the Enter the meeting number on event password and click "OK". To view more information about the event, enter the event password. This can be found in the meeting notice you received. Event number: 2482 000 5913 Enter the event passv OK The meeting information will < Back to List be displayed. Click "Join (Ŧ) Test Event Event". Jones, Shelly@DCA 9:45 AM - 9:55 AM Thursday, Oct 14 2021 (UTC-07:00) Pacific Time (US & Canada) Join information OR

Connect via telephone*:

You may also join the meeting by calling in using the phone number, access code, and passcode provided in the meeting notice.

Microphone

Microphone control (mute/unmute button) is located on the command row.



Green microphone = Unmuted: People in the meeting can hear you.

```
🖉 Unmute 🗸
```

Red microphone = Muted: No one in the meeting can hear you.

Note: Only panelists can mute/unmute their own microphones. Attendees will remain muted unless the moderator enables their microphone at which time the attendee will be provided the ability to unmute their microphone by clicking on "Unmute Me".

If you cannot hear or be heard

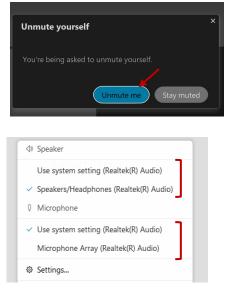
Click on the bottom facing arrow located on the Mute/Unmute button.

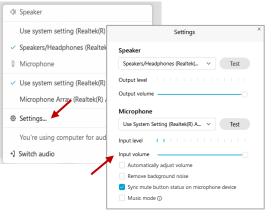
From the pop-up window, select a different:

- Microphone option if participants can't hear you.
- Speaker option if you can't hear participants.

If your microphone volume is too low or too high

- Locate the command row click on the bottom facing arrow located on the Mute/Unmute button.
- From the pop-up window: Click on "Settings...":
- Drag the "Input Volume" located under microphone settings to adjust your volume.





Audio Connectivity Issues

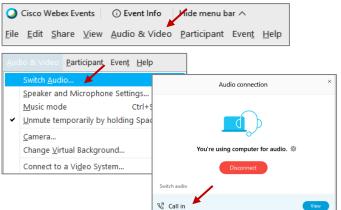
If you are connected by computer or tablet and you have audio issues or no microphone/speakers, you can link your phone through Webex. Your phone will then become your audio source during the meeting.



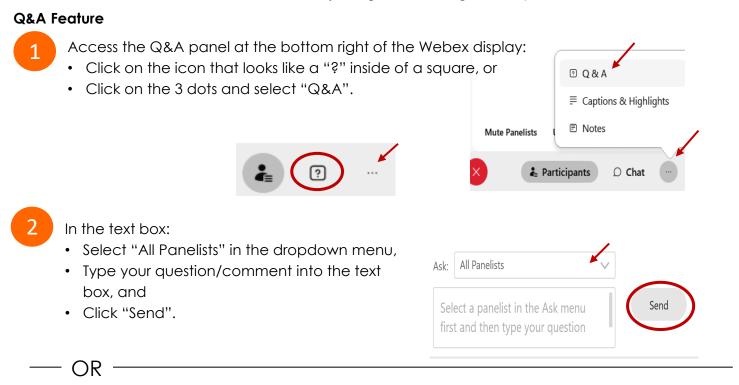
Click on "Audio & Video" from the menu bar.



Select the "Call In" option and following the directions.



The question-and-answer (Q&A) and hand raise features are utilized for public comments. NOTE: This feature is not accessible to those joining the meeting via telephone.



Hand Raise Feature

1

- Hovering over your own name.
- Clicking the hand icon that appears next to your name.
- Repeat this process to lower your hand.

If connected via telephone:

- Utilize the raise hand feature by pressing *3 to raise your hand.
- Repeat this process to lower your hand.

Unmuting Your Microphone

The moderator will call you by name and indicate a request has been sent to unmute your microphone. Upon hearing this prompt:

• Click the **Unmute me** button on the pop-up box that appears.



– OR

If connected via telephone:

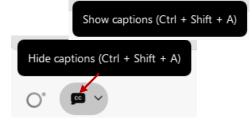
• Press *3 to unmute your microphone.

Closed Captioning

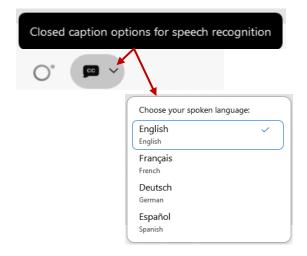
Webex provides real-time closed captioning displayed in a dialog box on your screen. The captioning box can be moved by clicking on the box and dragging it to another location on your screen.

Jones, Shelly@DCA: Public comments today. We will be utilizing the question and answer feature in Webex

The closed captioning can be hidden from view by clicking on the closed captioning icon. You can repeat this action to unhide the dialog box.



You can select the language to be displayed by clicking the drop-down arrow next to the closed captioning icon.



You can view the closed captioning dialog box with a light or dark background or change the font size by clicking the 3 dots on the right side of the dialog box.

Jones, Shelly@DCA: Public comments today. We will be utilizing the question and answer feature in Webex	> 	-
<		Back to default position and size Use light background Font size
		View captions and highlights